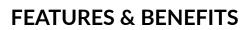






IWSH9051CAUS 90CM 5 ZONE BUILT-IN

INDUCTION COOKTOP





INDUCTION TECHNOLOGY

Induction technology heats the pan, not the hob, reducing energy dispersion as well as achieving faster and energy-efficient cooking.



BOOSTER

Thanks to the Booster function which the cooking zones of the hob are equipped with, boiling times are significantly reduced.



STOP & GO

Suspend the cooking process if you're interrupted then re-start again at the same temperature in an instant with the Stop & Go function.



BLACK CERAMIC GLASS

A completely smooth cooking surface makes the cooktop extremely easy to clean with just a wipe.



CHILD LOCK

Featuring a Child Lock function to prevent toddlers and children from accidentally using the hob.



WARRANTY

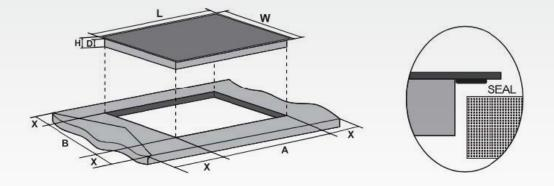
Guarantees peace of mind and value for money knowing that any product fault or defect is covered by full replacement parts and/or a service call to ensure the product works as described.

TECHNICAL SPECIFICATIONS

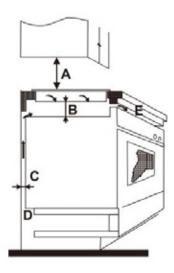
ТҮРЕ	90cm Built-in Induction Hob					
COOKING ZONES	5					
COLOR / FINISH	Black Ceramic Glass					
CONTROL	Slider Touch Control					
LOCATION OF CONTROL PANEL	Front					
PRODUCT NET WEIGHT	16kg					
PRODUCT DIMENSION	W 900mm x H 60mm x D 520mm					
CUT-OUT DIMENSION	W 880mm x D 500mm					
FUNCTIONS	Booster, Stop & Go Function					
FEATURES	Child Lock, Timer, Pan Detection, Residual Heat Indicator, Auto Shutdown, Over-heat Protection Over-flow Protection					
TOTAL POWER	10,200W					
LEFT, FRONT ZONE	2,000W (Booster 3,000W)					
LEFT, REAR ZONE	1,500W (Booster 2,000W)					
CENTRAL ZONE	2,300W (Booster 3,000W)					
RIGHT FRONT ZONE	1,500W (Booster 2,000W)					
RIGHT REAR ZONE	2,000W (Booster 3,000W)					
POWER SETTING	9 levels					
ENERGY INPUT	Electric					
POWER VOLTAGE	220-240V or 380-415V 3N~, 50-60Hz					
LENGTH OF POWER CORD	110cm (without plug)					
PACKAGING DIMENSION	W 1005mm x H 120mm x D 620mm					
GROSS WEIGHT	19kg					
EAN	4895120710887					
COUNTRY OF ORIGIN	Asia					
WARRANTY	5 Years					



INSTALLATION GUIDE

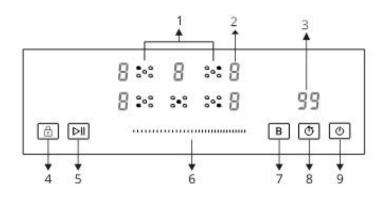


INDICATION	L	W	Н	D	А	В	Х
DIMENSION	900mm	520mm	60mm	52mm	880mm	500mm	50mm



INDICATION	А	В	С	D	E
DIMENSION	760mm (min.)	50mm (min.)	20mm (min.)	20mm (Air inlet min.)	5mm (Air outlet min.)

CONTROL PANEL



- 1. Cooking Zone selection button
- 2. Cooking level indicator
- 3. Timer indicator
- 4. Child Lock control button
- 5. Stop & Go control button
- 6. Scroll keypad
- 7. Booster function control button
- 8. Timer control button
- 9. ON/OFF button